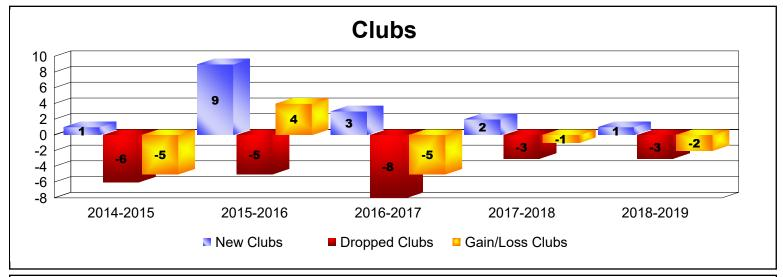
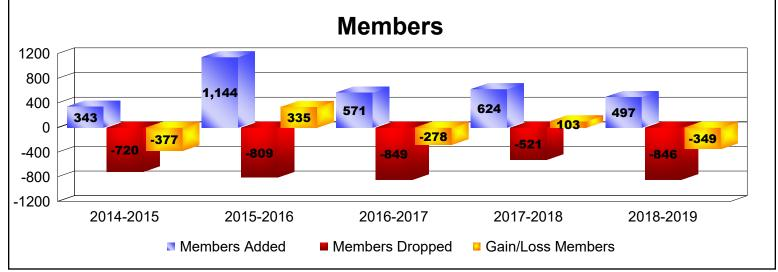
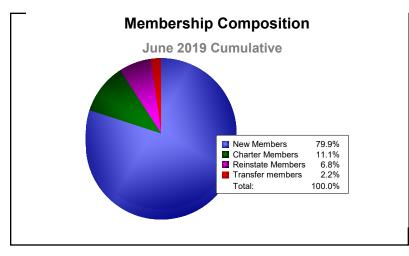
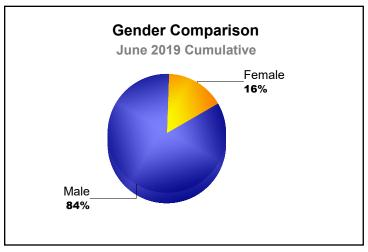
District 356 B As of June 2019 Cumulative

| Year | New Clubs | Dropped Clubs | Gain/ Loss Clubs | New Members | Charter Members | Reinstate Members | Transfer Members | Total Member Added | Total Members Dropped | Gain/ Loss Members |
|-----------|--------------|------------------|------------------------|----------------|--------------------|----------------------|---------------------|--------------------------|-----------------------------|--------------------------|
| 2014-2015 | 1 | -6 | -5 | 292 | 39 | 11 | 1 | 343 | -720 | -377 |
| 2015-2016 | 9 | -5 | 4 | 800 | 304 | 37 | 3 | 1144 | -809 | 335 |
| 2016-2017 | 3 | -8 | -5 | 388 | 127 | 52 | 4 | 571 | -849 | -278 |
| 2017-2018 | 2 | -3 | -1 | 534 | 61 | 21 | 8 | 624 | -521 | 103 |
| 2018-2019 | 1 | -3 | -2 | 397 | 55 | 34 | 11 | 497 | -846 | -349 |
| Average | 3 | -5 | -2 | 482 | 117 | 31 | 5 | 636 | -749 | -113 |









MBR0065 Page 1 of 1 10/23/2019 1:29:20PM